Comparative Annuity Reports

Vol 46 - Issue 4 - www.ImmediateAnnuities.com - April 2025 - Phone: 866-866-1999

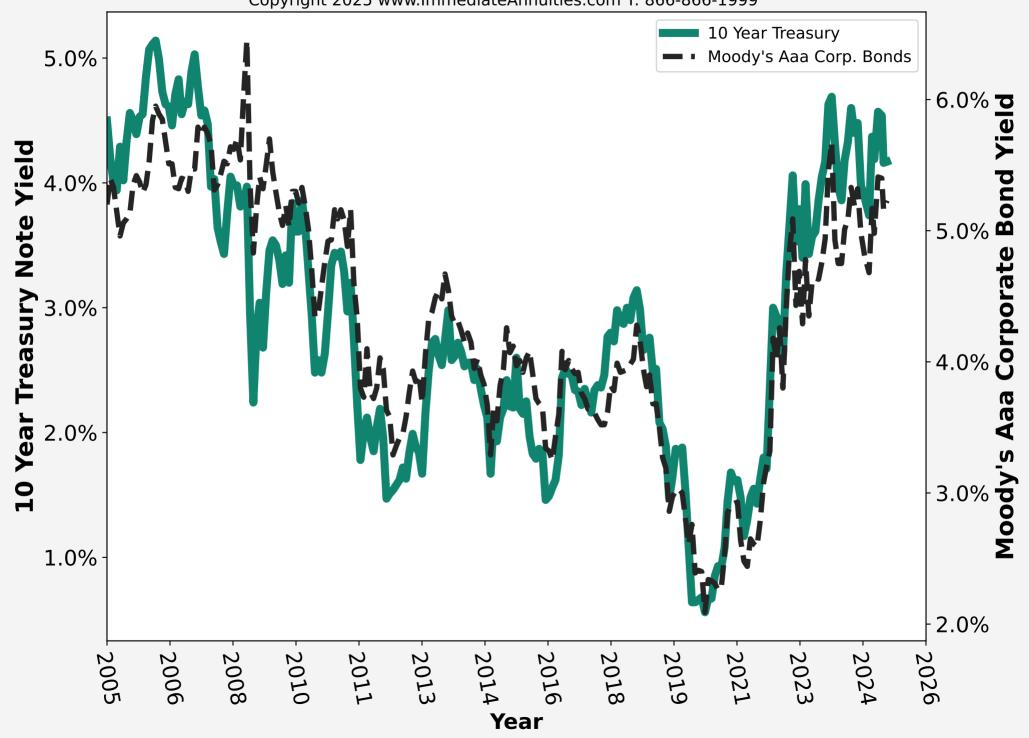
Comparison of Immediate Annuity Payouts, © ImmediateAnnuities.com, All Rights Reserved

Period (Term) Certain Only	Highest Payout	Average Payout	Single Life Only	Highest Payout	Average Payout	Single Life with 10 Years Certain	Highest Payout	Average Payout
5 Year	\$1,843	\$1,815	Male 60	\$587	\$555	Male 60	\$578	\$550
10 Year	\$1,030	\$1,007	Fem. 60	\$572	\$538	Fem. 60	\$563	\$535
15 Year	\$778	\$754	Male 65	\$642	\$612	Male 65	\$633	\$602
20 Year	\$659	\$633	Fem. 65	\$616	\$587	Fem. 65	\$607	\$580
25 Year	\$590	\$565	Male 70	\$728	\$688	Male 70	\$704	\$667
			Fem. 70	\$689	\$654	Fem. 70	\$673	\$640
			Male 75	\$861	\$805	Male 75	\$795	\$753
			Fem. 75	\$797	\$753	Fem. 75	\$753	\$720

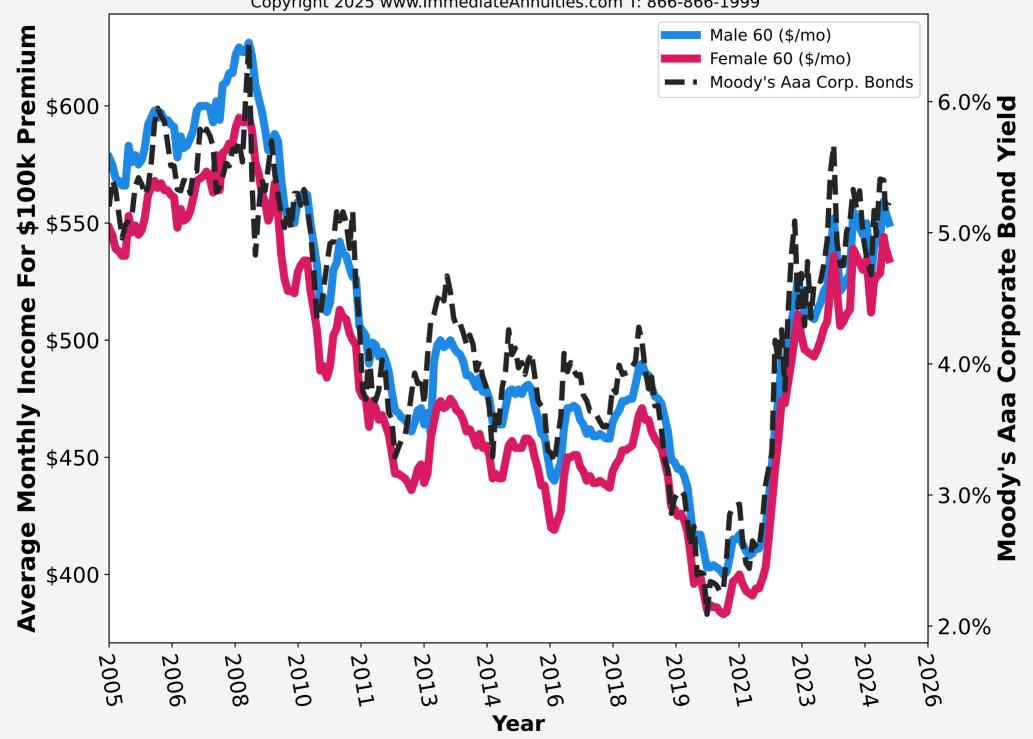
Above figures are monthly income per \$100,000 non-qualified premium in a non-premium tax state.

Important Disclaimers: No warranties are made about the information published in Comparative Annuity Reports. All information published in this report is subject to change without notice and may vary from state to state at time of publication. This information is not intended to create a public interest in the sale of annuities. You should consult with a competent financial planner to determine whether an annuity is suitable for your financial situation.

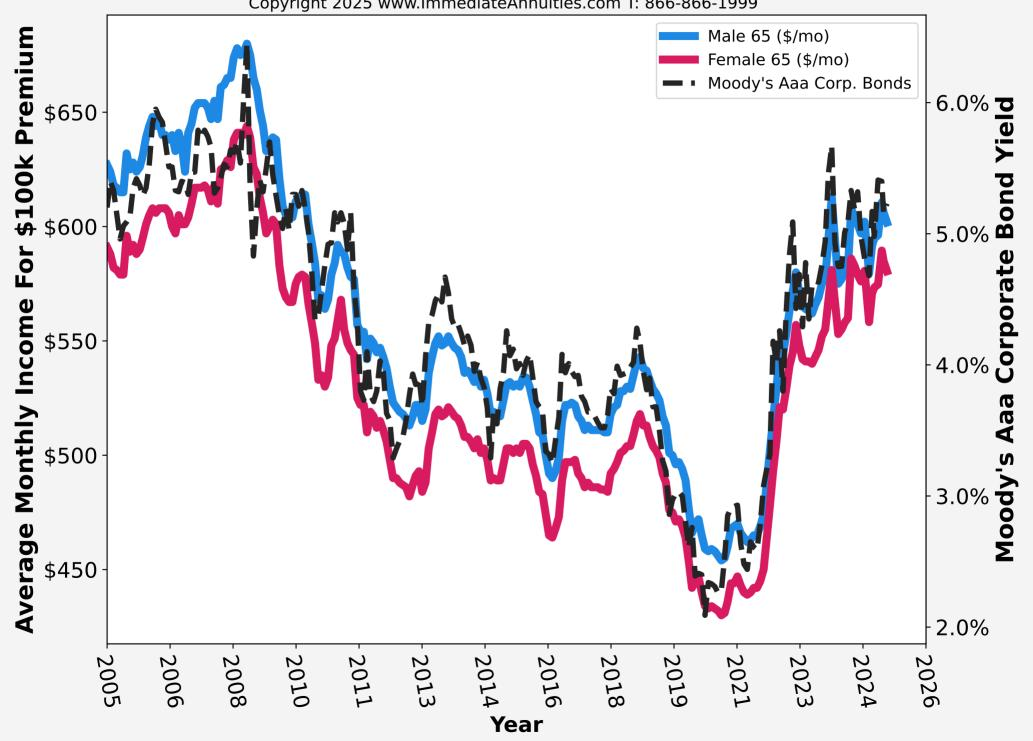
Moody's Aaa Corporate Bonds and 10 Year Treasury Yields



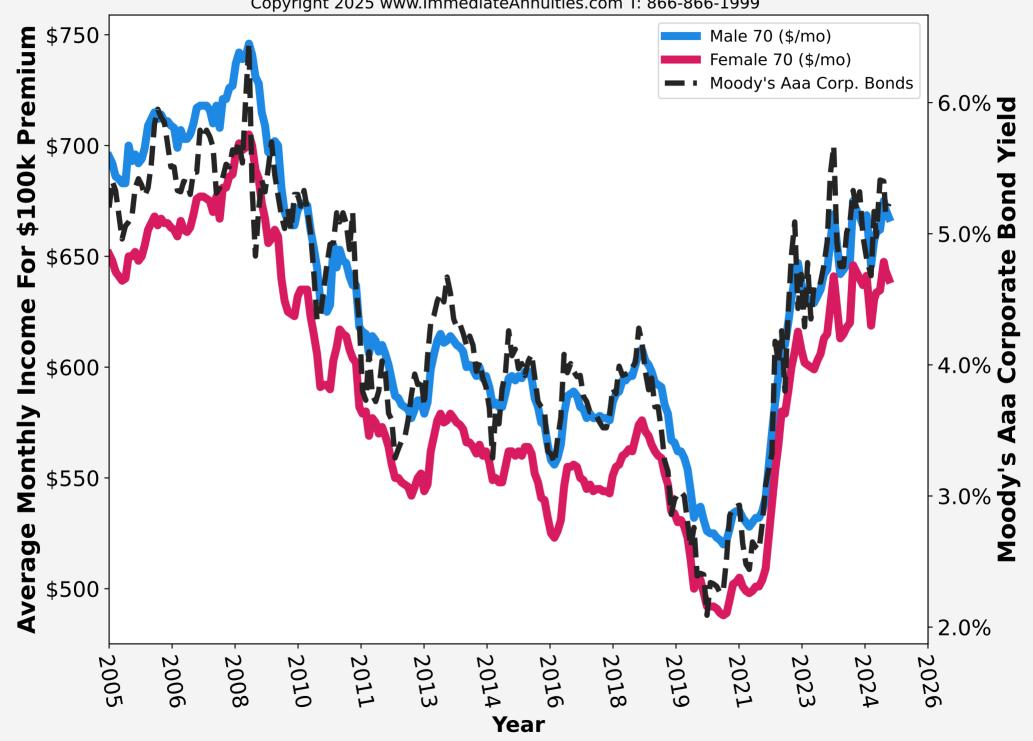
Male and Female Age 60 Life with 10 Years Certain Average Annuity Rates and Moody's Aaa Corporate Bond Yields



Male and Female Age 65 Life with 10 Years Certain Average Annuity Rates and Moody's Aaa Corporate Bond Yields



Male and Female Age 70 Life with 10 Years Certain Average Annuity Rates and Moody's Aaa Corporate Bond Yields



Male and Female Age 75 Life with 10 Years Certain Average Annuity Rates and Moody's Aaa Corporate Bond Yields

